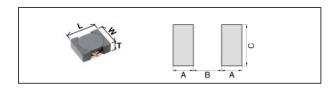


VLF504015MT-6R8M-CA

Applications	=	Automotive Grade
Feature	Wire Wound	Wire Wound
	Shield	Magnetic Shield
	Ferrite Core	Ferrite Core
	AEC-Q200	AEC-Q200
Series	VLF-M Series / VLF504015MT-CA Type	
Status	PROD	











Size				
Length(L)	5.00mm +/-0.30mm			
Width(W)	4.00mm +/-0.30mm			
Thickness(T)	1.50mm Max.			
Recommended Land Pattern (A)	1.30mm Nom.			
Recommended Land Pattern (B)	1.60mm Nom.			
Recommended Land Pattern (C)	2.20mm Nom.			

Electrical Characteristics				
Inductance	6.8uH +/-20% at 1MHz			
Rated Current (L Change) [Typ.]	1.83A (30% Down)			
Rated Current (L Change) [Max.]	1.65A (30% Down)			
Rated Current (Temperature Rise) [Typ.]	2A (40degC Rise)			
DC Resistance [Nom.]	80mΩ			
DC Resistance [Max.]	100mΩ			

Other					
Operating Temp. Range (Including Self-Temp. Rise)	-40 to 105degC				
Soldering Method	Reflow				
AEC Q200	Yes				
Packing	Blister (Plastic)Taping [180mm Reel]				
Package Quantity	1000Pcs Min.				
Weight	0.114g				

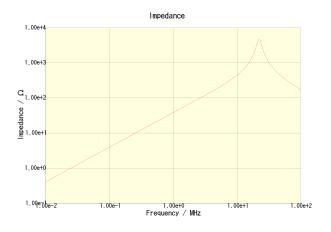
[•]This PDF document was created based on the data listed on the TDK Corporation website.

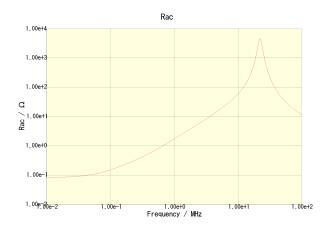
[•]All specifications are subject to change without notice.



VLF504015MT-6R8M-CA

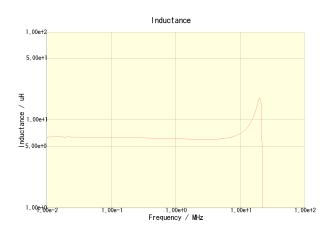
Characteristic Graphs (This is reference data, and does not guarantee the product's characteristics.)

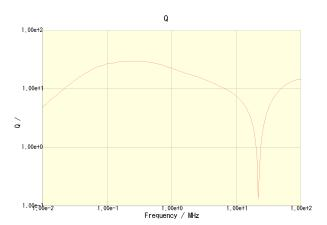




VLF504015MT-6R8M-CA







VLF504015MT-6R8M-CA

VLF504015MT-6R8M-CA

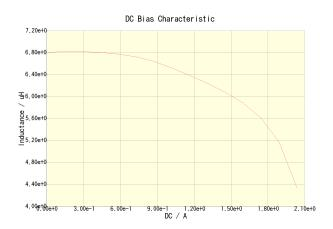
[•]This PDF document was created based on the data listed on the TDK Corporation website.

[•]All specifications are subject to change without notice.



VLF504015MT-6R8M-CA

Characteristic Graphs (This is reference data, and does not guarantee the product's characteristics.)





VLF504015MT-6R8M-CA(Amb. Temp. = 20degc)

VLF504015MT-6R8M-CA(DC = 0A) VLF504015MT-6R8M-CA(DC = 0.825A)

Temperature Rise by DC	
no data available	

[•]This PDF document was created based on the data listed on the TDK Corporation website.

[•]All specifications are subject to change without notice.